

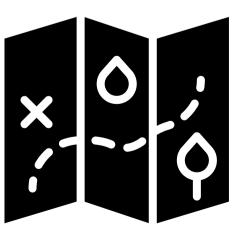


## Texas State Parks



### 89 State Parks & Natural Areas

10,000,000 visitors per year





65 Park Interpreters

700,000
Visitors attend park programs






### Night Sky Training

- Offered annually
- For staff that does interpretation
- Partner with McDonald
   Observatory
- 2.5 days
- Taught by state park staff























# Training Plans for 2023-2024

- Use existing training infrastructure
- In-person and virtual
- Safety and interpretive training for ALL staff
- Purchase interpretive equipment early

## Operational Plans for 2023-2024

- Still a work in progress!
- Existing capacity limits
- Existing reservation system
- Looking to those who have been through this before!



### Search Results



view as MAP

Search Results: 1-10 of 35



Page 1 ∨ △ Previous | Next ▼



★ Lost Maples State Natural Area, Texas

TEXAS PARKS AND WILDLIFE





For further information about this park, Click here ... [more]

Day Passes

Reserve your entry to the park by booking a "Save the Day" pass.

Morning Entry 8:00am to 4:30pm Afternoon Entry 1:00pm to 10:00pm

**Book Now** 

### Results near Lost Maples State Natural Area [\* in straight line, not driving distance]



Garner State Park, Texas [18.15 miles\*]

TEXAS PARKS AND WILDLIFE





For further information about this park, Click here ... [more]

Day Passes

Reserve your entry to the park by booking a "Save the Day" pass.

8:00 am - 9:00 pm entry 2:00 pm - 9:00 pm entry

**Book Now** 



### Hill Country State Natural Area, Texas

[26.03 miles\*] TEXAS PARKS AND WILDLIFE



For further information about this park, Click here ... [more]

Day Passes

Reserve your entry to the park by booking a "Save the Day" pass.

8:00 am - 12:00 pm entry / 12:00 pm - 10:00 pm entry



